


# How to support political decision making in times of crisis

Ilka Willand

**Head of Communication** 

Federal Statistical Office of Germany (Destatis)



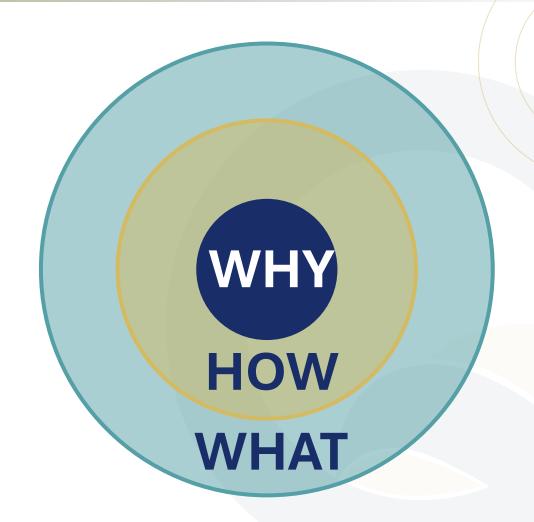


The conference is partly financed by the European Union

eurostat O

# Agenda

- 1. Why?
- 2. How?
- 3. What?





# Agenda

- 1. Why?
- 2. How?
- 3. What?





# **Hot Topics**



Are we a match?

No.

What do politicians need?

#### Are we a match? No.

	Databas	Website
	е	
quarterly, monthly, daily	partially	partially
other data-sources	no	no
selected topics	no	no
visualisation/dashboard	no	no
personalized content	yes	no
mobile first	no	yes

Experimental
Statistics
partially
yes
yes
partially
no
no

# Agenda

- 1. Why?
- 2. How?
- 3. What?



# How to create an outstanding product?

With an outstanding team.

- outside regular structures and processes
- agile development and project management
- mindset change: integration of non-official data
- software development with external provider



The conference is partly financed by the European Union

# Agenda

- 1. Why?
- 2. How?
- 3. What?



### 110 indicators - interactive charts

daily (30%), weekly (10%), monthly (50%), quarterly (10%) updated

- Economy
- Labour market
- Finance
- Energy
- Building manufacturing and housing
- Ukraine

#### Non-official data sources

- Macrobond (purchased economic and finance data)
- Administrative data from other authorities
- Associations
- Destatis experimental data



#### **Detailed view of indicators**

**Explanatory text about** the meaning/expressivene ss of the indicator and methodology

> Info about **Destatis** experimental data

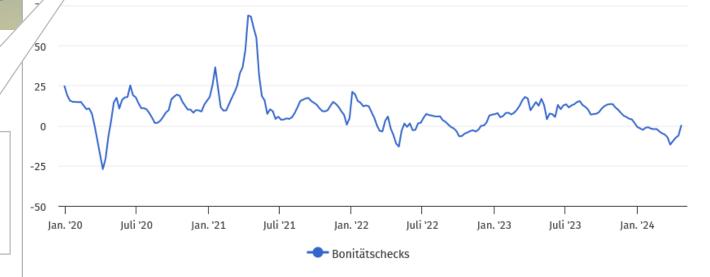
**Source: Destatis** experimental data based on SCHUFA **Holding data** 

Solvency checks of apartment seekers, change rate compared to previous week in

percent

#### Bonitätschecks von Wohnungssuchenden 🛈

Veränderv/gsrate gegenüber der Vorjahreswoche in Prozent



Vermieter und Vermieterinnen verlangen häufig von potentiellen Mietern und Mieterinnen einen Bonitätscheck, welcher die Zahlungsfähigkeit bzw. Zahlungsbereitschaft bewertet. Diese Bewertung wird bei der SCHUFA Holding AG angefragt. Veränderungen bezüglich der Anzahl dieser Anfragen geben einen Überblick über die momentane Situation am Wohnungsmarkt gegenüber dem Vorjahreszeitraum. Hohe Werte deuten auf eine steigende Nachfrage nach Wohnungen hin.

♠ 6. Mai 2024, Datenstand: 17. Kalenderwoche 2024

#### Datengualität:

Experimentelle Daten (i)

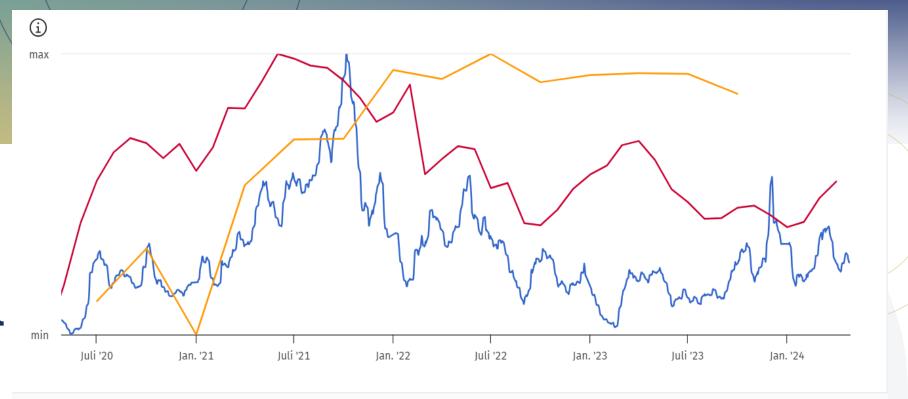
SCHUFA Holding AG; eigene Berechnungen (i)

Eigene Berechnungen (1)

https://www.dashboard-deutschland.de/indicator/tile 1667995046610?origin=startpage



# Pulse-Check comparison-tool



Click indicator to add and remove in chart above

Show indicator in separate detailled view

■ Baltic Dry Index
 ■ Baltic Dry Index
 ● ifo Geschäftsklima
 ■ Indikator anzeigen
 >
 ■ BIP kalender- und saisonbereinigt

#### Are we a match? Yes.

	Databas	Website	Dashboard
	е		Deutschland
quarterly, monthly, daily	partially	partially	yes
other data-sources	no	no	yes
selected topics	no	no	yes
visualisation/dashboard	no	no	yes
personalized content	yes	no	yes
mobile first	no	yes	yes







# Thanks for your attention.

Ilka Willand

ilka.willand@destatis.de



