Gold Coast Convention & Exhibition Centre (GCCEC) Sunday 13th July 2025 to Tuesday 15th July 2025



Contents

ACCESS TO GCCEC - GENERAL ACCESS2
ALCOHOL/DRUGS/SMOKING2
ANIMALS ON SITE
BADGES & SECURITY2
BANNERS & RIGGING2
BEVERAGE SAMPLING2
BUMP-IN SCHEDULE
CAR PARKING3
Who pays for parking?3
CEILING HEIGHTS3
CHILDREN3
DANGEROUS GOODS
DELIVERIES3
Delivery Times4
Labels4
Storage4
Collection of Goods5
EXHIBITOR/EVENT PERSONNEL
Non-compliance5
ELECTRICAL APPLIANCES5
EMERGENCY EXIT LIGHTS/DOORS5
EMERGENCY PROCEDURES
FIRE PROTECTION6
FIRE SAFETY6
FIRST AID6
FLOOR PLAN
Raised Floor, Steps, Ramps and Flooring7
Temporary Structures7
FORKLIFT & LIFTING EQUIPMENT HIRE
If using a forklift7
Forklift operation whilst on site8
Scissor Lift8
Boom Lift8
Using an Outside Operator8
Using Hired Equipment8

GAS CYLINDERS	9
HIGH VISIBILITY CLOTHING	9
HOT WORKS	9
INCIDENT REPORTING	9
INTERNET ACCESS	9
INSURANCE	9
Safety/Rules/Regulations	9
LIABILITY	10
Noise in venue	10
NOISE LEVELS	10
PLANT AND EQUIPMENT	10
PRIZE GIVEAWAYS	11
RULES OF EXHIBITION	11
STOCK REMOVAL PASS	11
SUBSTANCE DISPOSAL	12
VEHICLE SCHEDULE	12
WASTE & REMOVAL	12
WORK PERMITS	12
Note	12
Appendix 1 GCCEC Delivery Instructions	13
Appendix 2 - Delivery Label	14
Annouadis 2 Detuma Labal	4 5

ACCESS TO GCCEC – GENERAL ACCESS

The GCCEC has an obligation to all personnel and visitors to protect their health and safety whilst on site. In addition, as event organisers, contractors or individuals accessing the site, there is a reciprocal obligation to ensure that work activities do not endanger the safety of workers or others.

The GCCEC places a responsibility on the event organiser to ensure all persons undertaking work are inducted into the workplace. In addition, contractors are required to provide certificates of currency for workers' compensation and public liability insurance policies.

All contractors are required to report to the security office on each and every visit on-site and must wear visitor or contractor identification, such as wrist bands where required.

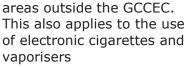
All contractors must undertake a 'contractor' induction' before commencement of work: this is mandatory and can be located online at GCCEC Rapid Go Sign In

The GCCEC also requires that the contractor induct all those entering the centre with the purpose of performing any work on their behalf.

ALCOHOL/DRUGS/SMOKING

All persons working on the event must ensure that they are not affected by drugs and/or alcohol, which could endanger their own health and safety at work or the health and safety of

any other person at work. The GCCEC is governmentowned and therefore a total non-smoking venue. Smoking is only permitted at clearly signed designated smoking areas outside the GCCEC.



We reserve the right to conduct random and for cause drug and alcohol testing.

ANIMALS ON SITE

The GCCEC welcomes guide, hearing and assistance animals, as defined in the Guide, Hearing and Assistant Animals Act 2009 and

Disability Discrimination Act 1992 (DDA). Outside of this Act, no persons are permitted to bring animals into the GCCEC without the prior approval of the Expo Operations Team.

BADGES & SECURITY

When you pass through any of the entrances or exits throughout the entire bump-in and out process, as well as during the show times, you may be asked to identify yourself. Your registration name badge and any bump-in or out badges must be always worn.

Security staff will be on hand throughout the exhibition. They are on hand to safeguard the plant, equipment, and stock on show. All exhibitors will be provided with an appropriate name badge, and security staff will be asked to check them as necessary.

Please always wear this name badge during the event.

BANNERS & RIGGING

Rigging and banner hanging must be carried out by the Centre's riggers. ALL rigging top points must be installed and removed by a GCCEC licensed rigger (charges will apply for this service). All rigging plans must be submitted to the GCCEC using a Banner Rigging Request Form for venue approval no later than 21 days prior to an event.

BEVERAGE SAMPLING

The GCCEC is a fully licensed Centre and reserves the right to supply alcoholic beverages for any event. All alcoholic beverages must be purchased from the GCCEC and consumed within the Centre.

All beverage services are provided exclusively by the GCCEC. Off premise purchased alcohol is not permitted at the Centre. The GCCEC reserves the right to request that additional security/RSA Marshalls be hired when alcohol is served.

In short, - If you buy the alcohol from GCCEC and use their staff you are fully covered in terms of the conditions within their liquor licence. Complete the Beverage Sampling form and submit.

BUMP-IN SCHEDULE

All registered exhibitors will be contacted with their bump-in times. For the comfort and safety of all exhibitors, it is most important for you to stick to your bump-in time to minimise congestion. If the bump-in time is unsatisfactory, please lodge a request to have it changed by sending the Metcash Food Expo team an email expo@metcashfg.com
Please adhere to your bump-in times specified; early arrival will only cause unnecessary congestion and in most cases you will be asked to wait. Stand set-ups for all exhibitors will be

CAR PARKING

The GCCEC operates an automated car parking system. The cost is \$15.00 per vehicle per entry, payable upon exiting the centre. There are four (4) pay stations positioned throughout various locations in the centre. These machines accept both cash and credit card.

from 7:00am Saturday 12th July 2025.

A 30-minute grace period applies to all vehicles, whereby payment is not required.



Should this period be exceeded, a \$15.00 fee will apply. Car parking will revert to a manual system on occasions where high volume traffic is expected (eg: concerts and entertainment events) to avoid major delays and traffic congestion.

Who pays for parking?

All guests, exhibitors, suppliers and contractors are required to pay for parking. Should any specific arrangements be required regarding car parking, please contact your event manager.

CEILING HEIGHTS

Ceiling heights within the GCCEC are as follows:

- Arena 14m to catwalk
- Central Rooms A, B, C = 3.6m
- Halls = 10m
- Rooms 1-4 = 2.6m
- Rooms 5-9 = 3.8m
- Room 10-12 = 3.0m

CHILDREN

Please be aware that during bump-in and -out, the GCCEC venue is considered a construction zone. Please do not under any circumstances bring children into the venue as they will be asked to immediately leave the premises.

DANGEROUS GOODS

Persons utilising chemicals as part of their undertaking must comply with the legislative requirements for storage, handling and transportation. Where possible, the need for hazardous chemicals should be eliminated. Anyone using hazardous chemicals as part of their event must seek approval from the event manager prior to the event and must:

- Have a current copy of the Safety Data Sheet and kept on site during the event
- Must maintain a hazardous chemical register
- Wear appropriate Personal Protective Equipment (PPE) when handling hazardous chemicals
- Ensure that all chemical containers, including those decanted are clearly labelled as per SDS information
- Be familiar with potential hazards of the chemical (listed in the SDS)
- Follow the safety instructions in the SDS
- Any spillage must be reported to GCCEC safety and security immediately
- Have spill kits and firefighting equipment made available (if required)
- Eliminate ignition sources where chemicals are used and stored

DELIVERIES

The GCCEC has five (5) loading docks which can be accessed from the Gold Coast Highway at the northern end of the GCCEC. The access ramp and driveways are a one-way directional system accessible via the signed entrance. Please refer Appendix 1. Goods will not be accepted at any other point. It is the

responsibility of the organiser of the event to ensure upon parcel drop off that a clear signature is obtained from the GCCEC loading dock representative.

Delivery Times

Loading Dock Hours: Monday to Friday

7.30am - 4.00pm

PLEASE NOTE: Arrangements outside these hours would need to be organised with your event manager. A labour surcharge may apply. It is the responsibility of the contractor or subcontractor to supply sufficient staff for the unloading of transport vehicles in the loading bay in a timely, safe and non-disruptive manner.

Special purpose deliveries including containers must be coordinated with the Event Manager 4 weeks prior to the event to enable adequate scheduling. Adequate resources and appropriate equipment must be supplied or arranged by the exhibitor/builder for the delivery. Note: Crane trucks are the preferred method for delivering and placing containers within the GCCEC.

On Friday 11th and Saturday 12th July, security staff will direct your vehicle to the rear of the building where Metcash marshals and GCCEC staff will assist you. Pallet jacks and trolleys will be on hand. Loading dock access is via the Gold Coast Highway, entering via the undercover car park. Please note that there is limited space on the dock.

No vehicles at all are to be left unattended on the loading dock at any time. Vehicles are not permitted to be parked on the dock, if you require tools or equipment it must be unloaded, and the vehicle removed from the dock.

It is essential that all deliveries and equipment are clearly marked and identified with your company name and phone number, as well as your booth number. Please ensure this information is securely attached and visible. Please also ensure the contact person is always going to be available (not just business hours) should we need to contact them.

Labels

For safe delivery, storage and return of your



items a delivery label must be affixed to each item sent to the GCCEC.

Please refer <u>Appendix 2</u> for the delivery label form. All labels must be marked with the name of event, booth details and date of event.

Storage

As GCCEC has limited storage facilities, delivery of items earlier than 24 hours prior to the event will require prior approval from your event manager. All items will be placed into the appropriate area prior to client access on the first day of the event.

Additional storage and labour charges may be incurred for goods stored or relocated by the GCCEC outside the contracted booking period. Road case storage is not guaranteed and must be arranged prior to arrival.

Those exhibitors wishing to store items will be required to contact Metcash Food personnel to log your storage requirements. These storage areas are impossible to secure properly; please do not leave brief cases or any valuable items in these locations (including prizes or giveaways). Items to be stored will need to be packed up and clearly labelled. We are not liable for security of your personal possessions.

<u>Under no circumstances leave valuables such</u> <u>as ANY laptops unattended on your stand at any</u> time.

Collection of Goods

Goods must be collected from the loading dock within two (2) days of the conclusion of the event. Storage charges will apply for goods remaining after this time.

The GCCEC reserves the right to dispose of any remaining goods one (1) week after the conclusion of the event. Disposal of any remaining goods may incur a removal charge.

For collection of goods, please ensure all items are clearly labelled with the name of your company, address, collection date and collector's details. Goods must be collected within two (2) working days of the conclusion of the event.

EXHIBITOR/EVENT PERSONNEL

The GCCEC places a responsibility on the event organiser to ensure all persons entering the GCCEC to perform Bump in, being contracted workers, or others, comply with access controls. It is a standard prerequisite for all persons working at the GCCEC to complete the health and safety contractor induction.

All persons including exhibitors must ensure that they have a safe system of work in place for all their activities for the duration of the expo. Unsafe practices such as overloading equipment (including power boards), standing on chairs or tables and the like will not be permitted.

High visibility clothing (or vests) and enclosed footwear must be worn during the construction, bump-in and bump-out of events.

Vests will not be supplied by Metcash Food or by the venue. If you do not bring your own, you will be able to purchase one for \$10 from the Metcash Food security control desk.

All people working on an event must enter and leave via the GCCEC Security Control room each day. Contractor passes / wrist bands (with different colours changing each day) will be issued by the GCCEC after verification that they have submitted the required documentation and completed the induction.

The pass must be always clearly visible when on GCCEC property, unless otherwise authorised by the GCCEC. All exhibitors and event personnel must wear a pass always supplied by the event organiser when entering the GCCEC.

The induction must be completed in advance, offsite and online through GCCEC Rapid Go Sign In

Non-compliance

Failure by any party to comply with the access controls of the GCCEC may result in persons being stopped from undertaking any work, or expulsion from the GCCEC.

ELECTRICAL APPLIANCES

Electricity has great potential to for a serious injury and or property damage, resulting in fire. It is the exhibitor's responsibility to ensure the electrical equipment and leads brought into the GCCEC are safe and have a current test and tag attached in accordance with Australian Standards and Queensland Electrical Safety Regulations, this includes 'new' items. These items will be inspected throughout.



EMERGENCY EXIT LIGHTS/DOORS

The illuminated emergency exit signs cannot be removed, tampered with or turned off. Emergency exit doors are not to be blocked by any exhibition booth, food stations or any other equipment, as clear access is required to these doors in case of an emergency. No equipment can be left in the stairwells or corridors of an emergency exit route at any time.

EMERGENCY PROCEDURES

If you need to raise the alarm in the event of an emergency call the security control office on Ext. 999 or 4050 (internal phones) or 5504 4050 (from a mobile phone) or break the glass at a manual call point or call Emergency Services on 000.

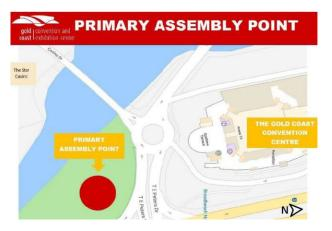
In the event of an emergency there are two tones:

ALERT TONE: beep, beep – When this alert tone is sounded, occupants should stop what they are doing and await further instructions.

EVACUATION TONE: whoop, whoop, whoop – When sounded, all occupants are required to evacuate to the emergency assembly area through the emergency exits as directed by the Emergency Wardens.

In case of a fire, only use equipment and fight a fire if you have been trained to do so.

GCCEC management has the authority to make emergency announcements over any sound system and internal video monitor system at any time. All persons must allow free access and not hinder or obstruct any member of the medical, police, fire, ambulance, first aid or other emergency services or any authorised safety and security officer while performing their duties.



FIRE PROTECTION

The GCCEC is equipped with a state-of-the-art fire protection system. These systems consist of the following:

- Fire detection and alarm system
- Fire sprinklers, fire hose reels, fire extinguishers
- Wall wetting sprinklers
- Emergency warning and intercommunication system such as break glass alarm
- Computer graphic system
- Fire indicator panels
- Qualified fire wardens

FIRE SAFETY

All plant, machinery and exhibits must comply with statutory requirements as to safety, particularly in the case of stored fuels required by this equipment.

The use of heaters, heat producing devices, open flames, candles, lamps or lanterns etc. as part of an exhibition is forbidden by fire prevention law. Exhibitors may not bring anything of an explosive nature onto the exhibition site.

An exhibitor must not bring in or use at the exhibition site dangerous and hazardous goods and equipment such as poisonous gas, fuel, noxious materials and other flammables and equipment using such flammable materials as gas stove, and electric stoves without prior consent from Metcash. Even if consent is given, it will be subject to adequate precautionary measures being taken and will comply with all ordinances and laws of Queensland and the Commonwealth of Australia.

No equipment, fittings or materials may be placed in any aisle walkway or in such a position that the access to any designated exit is in any way obstructed.

FIRST AID

A fully equipped first aid room is located on site and all safety and security officers are first aid trained. For any events with specific hazards and where the risk assessment identified the need for further first-aid services, the GCCEC requires that

these events are provided with medical and first aid facilities appropriate to the nature and throughout the duration of an event at the event organiser's cost. Please discuss further with the event manager.

FLOOR PLAN

All floor plans are to be submitted to the events manager for acceptance prior to the build.

Any changes made to the accepted plan must again be submitted to the events manager for re-approval.

Raised Floor, Steps, Ramps and Flooring

It is vital to consider the provision of safe and equitable access for everyone.

All raised floors, ramps and steps must comply with the relevant sections of the National Construction Code and Australian Standards and be treated in such a way to reduce trip or slip hazard and be clearly distinguishable from the surrounding floor area. This can be achieved using marking contrasting edge, tactile surface indicators, non-slip materials and effective lighting.

Where possible, all corners on aisles and walkways must be rounded and tapered down from stand floor level to existing floor levels to ensure that no trip hazard exists.

It is recommended that raised flooring be avoided wherever possible.

All floor surfaces should be constructed to ensure safety using firm, slip- resistant material and should be traversable by all users.

All floor covering including carpet must be securely attached, and any exposed edging fastened to floor surface and have trim along the entire length of the exposed edge. Any loose carpeting should be taped or secured to floor surface.

Temporary Structures

All structures over 2.4 metres in height must receive approval from the GCCEC as builds above this height could obstruct fire exit signs, which will be obtained and confirmed by the Expo Operation Team.

FORKLIFT & LIFTING EQUIPMENT HIRE

Note: GCCEC equipment is not available for dry hire. GCCEC operators are licensed and trained in the use of the equipment.

The GCCEC has a forklift and operator for hire (subject to availability). This service needs to be organised through your event manager no later than twenty-one (21) days prior to your event by completing the Lifting Equipment Hire Form located on the <u>GCCEC Forms</u>. Charges are outlined on this form.

Please note: The forklift is not available for Dry Hire. The maximum load capacity is 1.5 tonne. The quoted prices are inclusive of a licensed GCCEC driver.



If using a forklift

- Operator must have and carry a current high risk work licence for forklift operation at all times
- Conduct prestart check of the machine as per vehicle prestart checklist and log book checklist, including full range of movement of machine tested, e.g. lift, tilt, side shift
- Report any fault to security immediately
- Understand the limitations of the machine as per the load chart
- Fasten seat belt before travelling
- Operate controls from within cabin
- Travel with load at correct height
- Ensure load is stable
- Travel correctly up/down inclines
- Use horn when approaching blind corner or entry

- Leave fork with tines flat on ground when parking
- Park outside without affecting fire exits, etc.
- Leave in a clean state
- Return key to Security Control
- Operator to inform security of change of gas bottles

Forklift operation whilst on site

Forklifts always operate under the follow conditions:

- The GCCEC site max speed limit for forklift is 5km per hour (walking pace).
- Forklift cannot be left unattended at any time with a key in the ignition.
- Seat belts must be worn.
- Forklift drivers are to wear safety vest at all times. They are also responsible for ensuring spotters working with them are wearing a safety vest.



- Drivers to reverse when the load obscures vision.
- Drivers to sound horn at intersections and blind corners.
- Drivers are not permitted to lift any person on forklift tines or carry passengers.
- Drivers must stop and switch forklift off whilst speaking on radios or mobile phones.
- Hands-free radios or phones are not permitted whilst operating equipment.
- When travelling without a load, the tines must be as low to the ground as possible.

- Forklifts are not to be stored in exhibition halls or docks; a forklift parking area is allocated on the loading docks.
- All forklift operations must have a 'guide' whilst operating within GCCEC.

Scissor Lift

The GCCEC has a scissor lift for hire (subject to availability). This service needs to be organised through your event manager no later than twenty-one (21) days prior to event.

Boom Lift

The GCCEC has a boom lift for hire (subject to availability). This service needs to be organised through your event manager no later than twenty-one (21) days prior to event..

Using an Outside Operator

All operators must be licensed to operate the relevant equipment. A copy of the licence must be shown to Security Control before equipment is permitted onto the property.

Operators must operate at all times in a safe manner and in accordance with current industry standards. Daily pre-start inspections must be completed by the first operator each day, and these records kept with the equipment during the day for inspection.

Any non-compliance with operating requirements will result in the operator's authority to operate the equipment being revoked.

Using Hired Equipment

Any vehicle hired to be used within the centre must be fitted with non-marking tyres.

GAS CYLINDERS

Please notify the event organiser if your stand will have a gas cylinder. Gas appliances must meet Australian Standards and be certified for indoor use. Please discuss with your event manager if you plan to use gas indoors. All gas cylinders must be secured to prevent falling, be leak tested prior to operations and spare cylinders must be stored & secured in a well-ventilated caged area externally, to prevent damage or interference until required. Gas cylinders on forklifts will be made safe at the end of each day by closing the wheel valve.

HIGH VISIBILITY CLOTHING

All organisers, contractors, exhibitors and their staff must wear high visibility clothing or safety vests and enclosed footwear in a construction zone. A construction zone is during an exhibition bump-in and bump-out or during a production set-up and pull-down.

Contractors and exhibitors will not be allowed entry to the area unless high visibility clothing is worn. Safety vests are available for purchase at a cost of \$10 per vest from Metcash Food Security Control.

HOT WORKS

Hot work is a process that can be a source of ignition when flammable material is present or can be a fire hazard regardless of the presence of flammable material in the workplace.

Common hot work processes are welding, soldering, cutting and brazing. To ensure that any hot work is properly assessed prior to commencing work ensuring it is carried out safely, so as not to produce sources of ignition in areas where flammable gases or dusts may be present. **NO** hot works is permitted without a permit, hot work permits must be obtained from the security office, completed and given to WHS officer onsite prior to hot work commencing.

INCIDENT REPORTING

All incidents, including injuries, illnesses, hazards, property damage and environmental issues must be immediately reported to the Metcash Food event manager who will also report to

GCCEC events manger or security as soon as practicable. All incidents will be captured through an incident reporting platform.

INTERNET ACCESS

Internet connections can be arranged through the GCCEC. For pricing and connection information, download a copy of the 'F15 Technology Communication and Data Form' at Technology Communication and Data Form; for any additional or further enquires please email exhibitorservices@gccec.com.au

INSURANCE

Please refer to the Exhibitor Information Guide regarding necessary insurances for your exhibit. It is most important that your company fully insures your equipment, stock and liability during Expo. If you have not done so, please ensure this is completed before the commencement of Expo. You may be asked for this information at any time before, during and after the event.

Safety/Rules/Regulations

All exhibitors have a responsibility to conform to the Gold Coast City Council health regulations. This is especially relevant to those exhibitors who are preparing and sampling food.

At all times outside of the Expo opening (prior to 11am Sunday) and after closing (3.30pm Tuesday), the venue is considered a construction zone.

A safe work method statement (SWMS) or equivalent must be available on site for the work being undertaken and provided to the Metcash Food event manager. SWMS must address

- Hazards and controls specific to the work and the work environment
- High risk activities including hot work, work at heights, confined spaces etc.
- GCCEC site rules and requirements
- Relevant standards, legislative requirements and guidelines

A SWMS template is available from the GCCEC GCCEC Safe Work Method Statement (SWMS)

Where a SWMS is not available work will cease until an appropriate document is provided.

All display equipment must conform to the GCCEC safety regulations. If you have any queries regarding this, please contact Exponet 07 3442 4100.

LIABILITY

The exhibitor is responsible for all personal injury or damage to property (including injury or damage to property of any third party) arising in connection with the exhibitor's participation in the exhibition howsoever caused directly or indirectly by it or any of its officers, employees, contractors, servants, agents, licensees or invitees or any act or omission of any such person or by any exhibit, machinery, or other article or thing in the possession of or use of by it or any of its officers, employees, contractors, servants, agents, licensees or invitees. The exhibitor will indemnify Metcash in respect of each and every such claim and all actions, proceedings, costs, claims and demands in respect thereof.

The exhibitor/stand builders must take out adequate insurance policies in respect of all such claims, including but not limited to;

- Public & Product Liability policy with a sum insured of not less than \$20M (which is the standard sum insured)
- worker's compensation insurance (or income protection insurance)
- and professional indemnity if relevant
- and produce evidence of the policies upon demand.

Certain Federal and State legislation including the Competition and Consumer Act 2010 contains rights, which cannot be excluded, restricted or modified.

The Terms and Conditions must be read having regard to such legislation to the extent that it may be applicable and nothing in the Terms and Conditions shall have the effect of excluding, restricting or modifying such rights. Should Metcash be liable for breach of a condition or warranty implied by the Act, Metcash's liability for such breach shall be limited to:

In the case of goods, any one or more of the following as determined by Metcash:

- The replacement of the goods or the supply of equivalent goods; or
- The repair of the goods; or
- The payment of the cost of replacing the goods or of acquiring equivalent goods.

In the case of services any one or more of the following as determined by Metcash:

- The supply of the services again; or
- The payment of having the services supplied again.

NOISE IN VENUE

Consideration must be given to limit the noise levels of machinery and vehicles used at the centre to ensure others are not adversely affected. The loading dock is overlooked by residential tenancies that may be impacted by activities in the dock area and within the centre.

Please inform the event manager prior to the event if you envisage high level noise associated with your event.

NOISE LEVELS

Consideration must be given to limit the noise levels of machinery and vehicles used at the Centre to ensure others are not adversely affected. The loading dock is overlooked by residential tenancies that may be impacted by activities in the dock area and within the centre. Please inform the event manager prior to the event if you envisage high level noise associated with your event.

GCCEC guidelines include:

- Assess potential high noise levels when planning events.
- Locate loud equipment away from people where possible.
- Notify patrons if an event is to involve sudden load noises.

PLANT AND EQUIPMENT

All plant and equipment brought onto the GCCEC site must be maintained in line with manufacturer's instructions. All portable electrical equipment shall be tested and tagged and in valid test date. Double adaptors

are not permitted to be used. When faulty equipment is identified it must be tagged – 'out of service'.

Users of the facilities may not bring anything of an explosive, poisonous, corrosive or radioactive nature into the GCCEC. Please note the GCCEC will not loan or hire out ladders for use.

PRIZE GIVEAWAYS

Any supplier giving away prizes at Expo must ensure they abide by the Qld Gaming Department regulations. If you have any questions on this, please visit Queensland

Government - Business

We would appreciate your input prior to Expo 2025 should you have any special events planned during the show. Any build-up of special events will enhance your sales opportunities.

Personalities and/or demonstrations should be made known to us prior to the Expo. Please advise us by 23rd May 2025, so we may help utilise and promote such initiatives.

RULES OF EXHIBITION

The exhibitor is at all times during the exhibition:

- Required to keep their stand open and operational when the Expo is open, to enable retailers to interact with exhibitor
- Required to properly staff the stand with competent representatives at all times
- Required not to deconstruct stand or remove items without prior consent from Expo Operation Manager (particularity at 3.00pm on last day of Expo, Tuesday 15th July 2025).
- Responsible for the maintenance of its stand/s and display space in a clean and tidy condition
- Required to conduct any business only from its display space and to keep passageways in front of its display space free from obstruction
- Prohibited from parting with any goods on display for cash payment. Should the exhibitor wish to distribute samples of

manufactured food or beverage products, it must put such request to Metcash in writing and receive written approval from Metcash prior to the commencement of the exhibition

- Prohibited from sub-licensing, sharing or parting with possession of its display space
- Prohibited from operating any type of machinery or equipment which, in Metcash's opinion, is likely to cause nuisance or annoyance to neighbouring exhibitors or visitors to the exhibition
- Prohibited from doing anything which, in the opinion of Metcash, may bring discredit upon the exhibition
- Responsible for the security of all stock, equipment, plant, machinery and all other items involved in the exhibit of the exhibitor wheresoever located

STOCK REMOVAL PASS

As part of our ongoing security measures and to ensure the safety and security of all stand holder equipment and stock, all exhibitors will now be required to obtain a Stock Removal Pass if they or any merchandise team members wish to remove stock from their stand on Tuesday 15th July 2025.

If a pass is not presented at the time of departure, they will be asked to leave the merchandise behind, and it will be returned to the supplier or donated to Foodbank.

Additional security will be in place to enforce this.

Please ensure that your staff and anyone invited by you to work on your stand are aware of the guidelines.

Security, Metcash and Foodbank staff will visit all stands during Expo to issue passes if required; if you have missed out on a pass, they will be available from the Expo Concierge Desk on the Tuesday morning.

If you don't require your stock after Expo, please consider donating it to Foodbank.

Unless you are carrying a stock removal pass or wearing a retailer lanyard, GCCEC security will be instructed to stop anyone leaving the venue.

SUBSTANCE DISPOSAL



Under no circumstances will any chemicals be disposed of into the GCCEC drainage system. Persons found disposing of chemicals in this way will incur any cost involved to rectify this situation. All chemical substances and paints must be contained, taken off site and disposed of in an appropriate manner by the contractor.

VEHICLE SCHEDULE

The event organiser is required to provide the GCCEC event manager with a list of vehicles coming on site including the type (truck, car, van, 5 tonnes etc.) and the time when the vehicle is expected for both the bump-in and bump-out. Parking space in the loading dock area is limited. Only licensed drivers can move vehicles and an escort must be present at all times; fuel tanks are to be full (vapours are explosive), and oil drip trays to be used under vehicles. Provide two spare sets of keys to the event manager so vehicle can be moved in an emergency.

Detailed traffic management requirements are available at: GCCEC Traffic Management Plan

WASTE & REMOVAL

It is extremely important that your designated area is kept clear of rubbish build up. Industrial bins will be made available Saturday and Sunday. Please ask your staff to make use of these bins after you have set up your display.

WORK PERMITS

Where work on site involves hot work e.g.: welding, entry into a confined space or work at height (over 2m) a work permit must be completed. Work cannot commence on any of the above activities e.g.: refrigeration build / hook up without the appropriate work permit.

Contractors performing ANY hot works must be able to produce a copy of their Safe Work Method Statements (SWMS) on the day prior to receiving the work permit from GCCEC security, events manager or safety and security officer.



Note

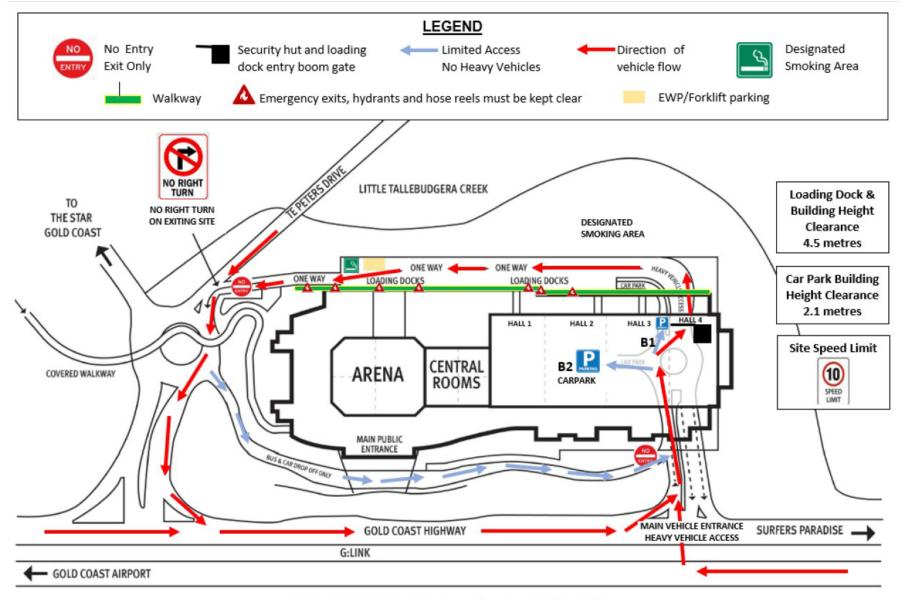
The laws of Queensland govern the Terms and Conditions. The parties submit to the non-exclusive jurisdiction of the courts in Queensland.

For any questions not answered in this document, please email expo@metcashfg.com

GCCEC safety information is also available for review at:

GCCEC Work Health & Safety

Appendix 1 GCCEC Delivery Instructions



2684 – 2690 Gold Coast Highway, Broadbeach, QLD, 4218

Appendix 2 – Delivery LabelThe label is available on the <u>Exhibitor Website</u>

2025F00D EXPO	DELIVERY LABEL		
DELIVER TO:	Corner TE Peters Drive & Gold Coast Highway, Broadbeach QLD 4218 Loading Dock via Western Service Ramp Off Northern Carpark Entrance		
EVENT NAME:	METCASH FOOD EXPO		
EXHIBITOR BOOTH NAME:			
BOOTH NUMBER:			
DOCK:			
BUMP IN DATE:			
BUMP IN TIME:			
EXHIBITOR CONTACT NAME:			
EXHIBITOR CONTACT NO:			
SPECIAL INSTRUCTIONS:	ITEM OF		

Appendix 3 – Return Label

The label is available on the **Exhibitor Website**

DELIVER TO: (Company Name)		
DELIVERY ADDRESS:		
ATTENTION: (Owner Of Stock)		
CONTACT NUMBER: (Owner Of Stock)		
DEPARTMENT: (If Applicable)		
TRANSPORT COMPANY: (Collecting Stock)		
PICKUP DATE:		

RETURN LABEL

ITEM

OF

Please remember to take photos of your stock once it it packed, labelled and ready for return

NOTES		