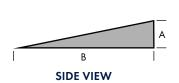
## Measuring your doorway

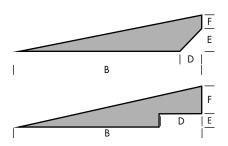
Our ramps are designed to last a lifetime, so it's important to take care when measuring your doorways. If the doorway opens out over the ramp, leave a 5 - 10mm clearance so the door doesn't jam when opening. Be sure to measure the heights at various points along the width of the door, as not all doorways are level. See the diagram below showing which measurements are needed.





## Submitting a plan

The easiest way to have your custom design made, is to sketch a simple plan on paper showing the shape and design details you are after. Include as much info as possible regarding the heights and cut outs. If possible attach a photo of the door, along with the sketch plan to an email. A simple sketch as if viewing from the side is usually enough, so long as all dimensions are made clear.



## **Custom Rubber Ramps**

A unique range of custom designs are available, with unsurpassed quality of materials and finish, backed up by unrivalled service.

We can manufacture ramps to suit any shaped doorway, with the additional features of tapered edges, cut away sections, level platforms, kerbs and handrails.

Generally, the weight of the ramp will be enough to hold itself in position, however we can supply a bonding glue to fix the ramp in place permanently if required.









#### **RAMP DESIGN GUIDELINES**



















**ableax**cess

Contact the Able Axcess team first for all your ramping needs. By phone on: 0800 436 773 or email: sales@ableaxcess.co.nz 

Durable | Light | Strong | Safe | Non-Slip | Adjustable | Easy

# Rubber **Threshold Ramps**

to all your ramping needs

www.ableaxcess.co.nz

## Rubber Threshold Ramps From Able Axcess

A simple ramp solution for every door, step or ranch slider transition. Manufactured in our specialised workshop in the Manawatu, we use New Zealand made recycled rubber to provide durable ramps, designed to last a lifetime. Our rubber ramps come in a convenient range of sizes to fit most applications. If you have a custom request for a ramp with angled sides, kerbs or cut out sections, we can make the perfect ramp to your specifications and have it delivered in as little as 3 - 4 days.






The Ranch slider ramps are made to fit against a sliding door threshold, wider than the standard threshold ramps at 1.2 metres. The ramps have a square base with tapered sides and are designed to fit up to the lower edge of the aluminium joinery. We can also custom make the ranch slider ramps to offer the smoothest transition possible for any sized doors, inside or out.

## **Convenient Size Range**

All of our standard range products are made from New Zealand made recycled rubber material and are kept in stock, available for overnight delivery. We guarantee our products for 5 years and will replace the item if it becomes damaged from everyday use.



SIZING KEY BELOW: Height x Length x Width CODE

#### **Standard Threshold Ramps** (Square sides)

15mm x 250 x 800 60mm x 350 x 800 **WEDG 1002 WEDG 1014** 20mm x 250 x 800 65mm x 600 x 800 **WEDG 1004 WEDG 1016** 30mm x 250 x 800 75mm x 350 x 800 **WEDG 1006 WEDG 1018** 40mm x 250 x 800 75mm x 750 x 800 **WEDG 1008 WEDG 1020** 90mm x 900 x 900 50mm x 350 x 800 **WEDG 1010 WEDG 1024** 50mm x 500 x 800 100mm x 900 x 900

### Ranch Slider Ramps (Tapered sides)

**WEDG 1026** 

25mm x 250 x 1200 75mm x 600 x 1200 **RSR 1000 RSR 1004** 

50mm x 450 x 1200

**RSR 1002** 

**WEDG 1012** 

#### Easy Axcess Ramps (Small and portable)

25mm x 150 x 200 75mm x 150 x 250 **EAR1006 EAR1002** 

50mm x 150 x 250 100mm x 250 x 400

**EAR1004 EAR1008** 

#### **Quick Steps** (Reduced step height)

50mm x 450 x 800 100mm x 450 x 800 AAQS50

AAQS100


## **Quick Steps**

The quick steps are designed to break up a single big step, into a series of consistent height smaller steps.

Steps can be purchased in two sizes, with tread heights of 50mm (2inch) or 100mm (4inch.). These are then added together to achieve the desired height.

Durable | Light | Strong | Safe | Non-Slip | Adjustable | Easy





Small in size and big on versatility, the Easy Axcess portable rubber ramps are the ultimate solution in portable ramping. Light weight and durable, take them wherever you go. Available in four easy step heights, with the largest 100mm high ramp perfect for getting over street kerbs.