Outcomes of a nurse-led model of care for HCV treatment in Victorian Prisons

Papaluca T¹, McDonald L¹, Craigie A¹, Jarman M¹, Stoove M², Hellard M², Howell J¹, Doyle J², Iser D¹, Thompson A¹

Statewide Hepatitis Program, Victorian Prisons
St. Vincent's Hospital Melbourne¹
Burnet Institute Melbourne²
Department of Justice and Regulation³

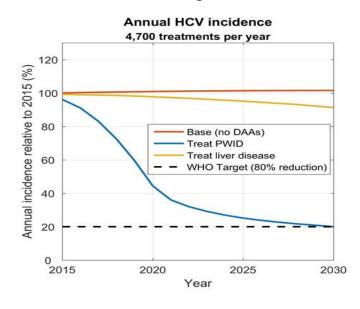






Elimination of HCV

Australia targets 80% reduction in HCV incidence by 2030



- In Australia, treatment scale-up must be among PWID to reach the WHO's incidence target.
- Difficult population to engage in HCV care
 - Low healthcare utilisation
 - Labour intensive

ASHM. Primary Care Providers and Hepatitis C. Available from: http://crmpub.ashm.org.au/product/Primary%20Care%20Providers%20and%20Hepatitis%20 C_493935168F38E61181113863882E6808/PCP_and_HCV_web_V10.pdf Scott N et al. Gut Published Online First: [12 April 2016] doi:10.1136/gutjnl-2016-311504

Victorian Prisons = public health opportunity

- sufficient scale up will contribute to elimination
- HCV is common in prisons
 - · Prevalence 40x higher within prison
 - Incidence 9.4% per year amongst PWID
- Barriers to HCV treatment in prisons:
 - · Short prison sentences
 - · Frequent transfer between prisons
 - · IFN toxicity, duration
 - · Funding for antiviral drug
 - · Limited specialist access
- Minimal HCV treatments prior to 2015

ABS report, 2015; 3rd National Hepatitis C Strategy, 2010 – 2013; 2007 National Prison Entrants' Bloodborne Virus and Risk Behaviour Survey; Luciani F, et al. Addiction 2014;109,1695–706

Statewide Hepatitis Program

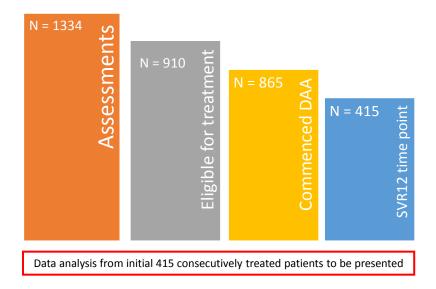
- · State-sponsored
 - · Department of Justice and Regulation
- Nurse-led
 - 2 full-time nurse specialists
 - protocol-driven assessment & management
 - portable FibroScan
 - delivers care <u>locally</u> to each prison
 - minimizes prisoner movement
- · Supervising hepatologists
 - 3 part-time hepatologists (0.25 FTE)
 - · F2F and via tele-medicine
- · Centralised pharmacy distribution
 - PBS S100 criteria provides access to prisoners
 - 16 treatments / week
- Centralised medical record (J-Care {DoJ})





Statewide Hepatitis Program

1st November 2015 – 1st July 2017



Methods

- 415 initial consecutively treated prisoners
- SVR12 prior to 1st July 2017
- Key outcomes of interest
 - Population characterisation
 - Program performance
 - · Treatment outcomes
 - Complete
 - Incomplete
- Analysis

Prisoner Characteristics

	N = 415		
Age (mean)	39.5		
Male gender (%)	90 %		
Ethnicity (%) - Caucasian - Indigenous - Other	68 % 12 % 20 %		
Body Mass Index (mean kg/m²)	30 [27-34]		
ALT U/L (median, IQR)	88 [55-146]		
HCV RNA IU/mL (median, IQR)	685,000 [192,000-2,616,500]		
HCV Genotype (%) - 1a - 1b - 3 - 2 - 6	44 % 3 % 50 % 2 % 1 %		
LSM kPa (%) - < 9.5 - 9.5 – 12.5 - >12.5	72 % 10 % 18 %		
Cirrhotic (n, %) - Compensated - Decompensated	21 % 18 % 3 %		

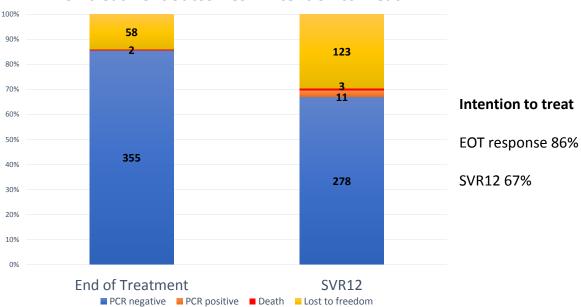
Prisoner Characteristics

	N = 415
HBV co-infection - HBsAg positive - Anti-HBc positive - Anti-HBs positive	2 % 30 % 81 %
HIV co-infection	2 %
PWID - Ever - Month prior to incarceration - Age started (median, IQR) - Ever shared while in prison	94 % 68 % 17 [15-21] 57 %
Drug of choice - Heroin - Amphetamines - Prescription / other	60 % 36 % 4 %
OST - Methadone - Suboxone	52 % 3 %
Mental health history - Self-reported - Psychotropic medication	70 % 50 %
HCV care - Never sought specialised HCV care - Treatment experienced	86 % 6 %

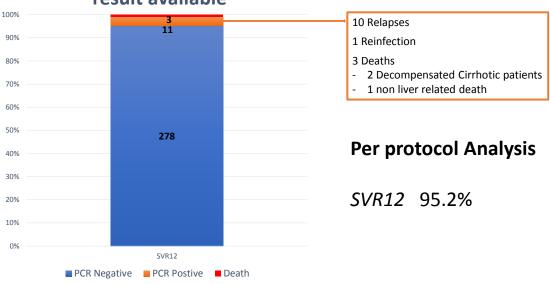
Service Characteristics

	N = 415
Assessments: - Nurse only contact - Telehealth and/or Face-to-face with specialist	82 % 18 %
Referral to assessment, days (mean, IQR)	48 [17-62]
Number of prisoner movements - 1+ movement while on treatment	27 %
Cirrhosis surveillance - Hepatoma screening - Variceal surveillance - Baveno criteria met - Baveno criteria not met	77 % 24 % 83 % 17 %

HCV treatment outcomes – Intention to Treat

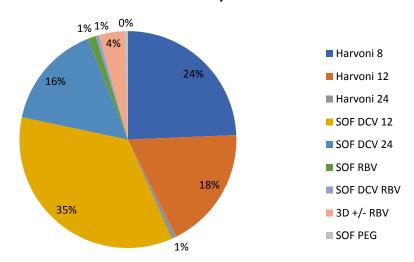


Prisoner who have SVR12 result available

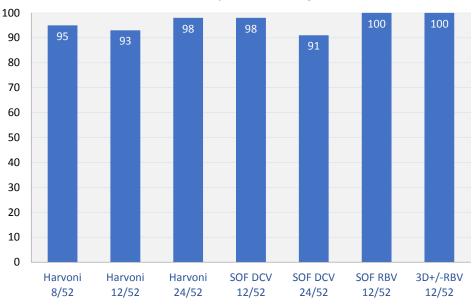


HCV treatment Regimens (N=415)

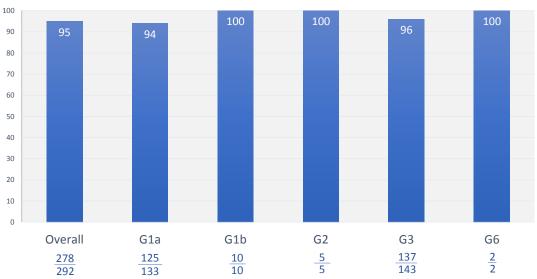
1st November 2015 - 1st January 2017



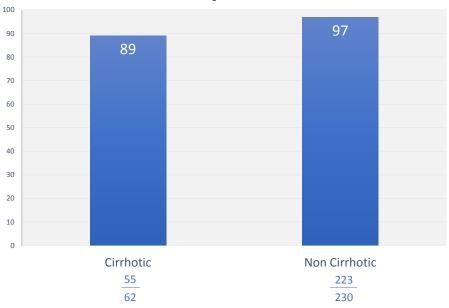
SVR 12 rates by treatment Regimen



SVR12 rate by Genotype







Relapse

Genotype	Medication(s)	Duration	Cirrhosis?	Shared IVDU	Retreatment
	(5)				
1a	Harvoni	8 weeks	No	No	Yes
1a	Harvoni	8 weeks	No	Yes	Yes
1a	Harvoni	8 weeks	No	No	Yes
1a	Harvoni	8 weeks	No	Yes	No
1a	Harvoni	12 weeks	No	Yes	No
3a	SOF DCV	12 weeks	No	No	No
3a	SOF DCV	12 weeks	No	Yes	No
3a	SOF DCV	24 weeks	Yes	No	Yes
3a	SOF DCV	8/24 weeks	Yes	Yes	Yes
3a	SOF DCV	13/24 weeks	Yes	No	Yes
				5/10	

Deaths

Genotype	Medication(s)	Duration	Time of death	Cause of death
3a	SOF DCV	24 weeks	Prior to EOT	Decompensated liver failure
1a	Harvoni	12 weeks	Prior to EOT	Decompensated liver failure
1a	Harvoni	12 weeks	Between EOT and SVR12	Cardiac Arrest

Reinfection

Initial genotype	Treatment experience	Medication	Duration	Reinfection timepoint	Repeated genotype
1a Cirrhotic	Naïve	Harvoni	12 weeks	EOT → SVR12	3a
3a Non cirrhotic	Naïve	SOF DCV	12 weeks	Post SVR12	3a

Future Directions

- PhD project
- Linkage to care analysis
 - Anecdotally difficult to follow after release to freedom
 - Characterise barriers to linkage
 - Social indices and risk factor recidivism
 - ? Intensive follow up improves passage through HCV cascade of care

CONCLUSIONS

- HCV treatment can be delivered safely, effectively and in high numbers in the prison setting using an innovative nurse-led model of care
- Excellent treatment responses in excess of 95% can be achieved.
- The prison setting provides an excellent opportunity to engage and treat high risk individuals, and should be part of public health platforms that support the elimination of HCV

Acknowledgements

St. Vincent's Correctional Health Service

- Kris Mihaly
- Kirsten Rodgers
- Stephen Vale
- Charles Roth

Burnet Institute

- Margaret Hellard
- Mark Stoove

University of NSW

- Andrew Lloyd

Hepatitis Victoria

- Melanie Eagle

Department of Justice, Victoria

- Jan Noblett
- Larissa Strong
- Rebecca Redpath
- Camilla Preeston
- Paul Desmond

Correct Care Australasia