

Time to detection of hepatitis C virus infection with the Xpert HCV Viral Load Fingerstick Point-of-Care Assay: Facilitating a more rapid time to diagnosis

Jason Grebely¹, Beth Catlett^{1,2}, Indika Jayasinghe¹, Andrey Verich¹, Heather Valerio¹, Philip Cunningham^{1,2}, Behzad Hajarizadeh¹, Sahar Bajis¹, Marianne Martinello¹, Shane Tillakeratne¹, Gregory J. Dore¹, and Tanya L. Applegate¹ on behalf of the ETHOS Engage Study Group

¹The Kirby Institute, UNSW Sydney, Australia; ²NSW State Reference Laboratory for HIV, St Vincent's Centre for Applied Medical Research, Darlinghurst, Sydney, Australia.





Disclosures

- JG has received research funding and speaker fees from AbbVie, Cepheid, Gilead Sciences and Merck/MSD
- In-kind support was provided by Cepheid for Xpert HCV Viral Load Fingerstick Point-of-Care cartridges and GeneXpert equipment related to this project
- This presentation will include the discussion of the investigative use of medical devices (Xpert HCV Viral Load Fingerstick, Cepheid)





Background/rationale

- Current two-step pathway for HCV testing leads to a drop-off in diagnosis¹⁻⁴
- Point-of-care HCV testing increases testing and linkage to care¹
- Xpert HCV Viral Load Fingerstick assay uses real-time PCR technology for HCV RNA quantification
 - Enables same-day diagnosis of active infection in one hour with good sensitivity and specificity⁵⁻⁷
- Time to detection of HCV RNA varies according to the level of virus present
- Further work is needed to reduce the time from sample collection to diagnosis
 of active infection





Study Aim

 To evaluate the time to HCV RNA detection using the Xpert HCV Viral Load Fingerstick assay among participants attending drug treatment and needle and syringe program services in Australia





Study Design and Participants - ETHOS Engage Cohort



Study design: Observational cohort study

Study setting: Drug treatment clinics and needle and syringe programs

Study recruitment period: May 2018-May 2019

Inclusion criteria:

☑ Written informed consent;

☑ History of injecting drug use;

☑ Recent injecting drug use (previous 6 months) OR currently receiving OST.

Exclusion criteria:





ETHOS Engage campaign recruitment days

5. Clinical Assessment

Consultation with clinic nurse

4. Participant Survey

Demographics Injecting history HCV experience



1. Study Enrolment Informed consent

Clinic Waiting Area



Peer support worker

2. Point-of-care testing GeneXpert



3. Fibroscan

Median stiffness





Xpert HCV Viral Load Fingerstick testing



Puncture the fingertip with a lancet



Collect 100µL capillary blood by fingerstick into a Minivette



Load blood directly into Xpert HCV Viral Load Fingerstick cartridge



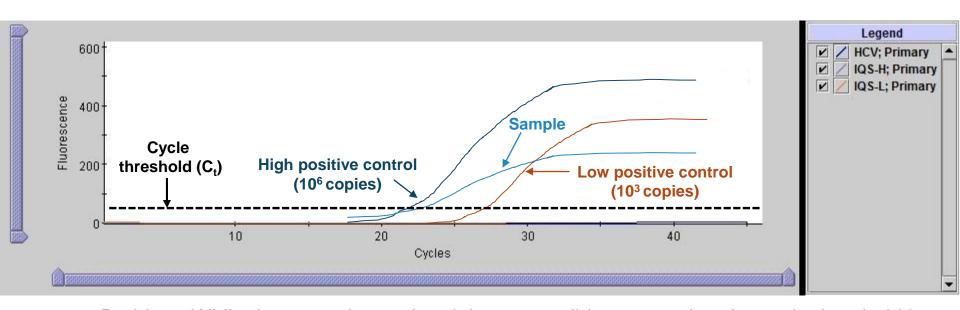
Place Xpert HCV Viral Load Fingerstick cartridge into GeneXpert machine





Xpert HCV Viral Load Fingerstick

 Xpert HCV Viral Load Assay Fingerstick testing was performed on a GeneXpert R2 6colour, 4 module machine (GXIV-4-L System, 900-0513, GeneXpert Dx software v4.6a)



 Problem: While the assay is running, it is not possible to see what the cycle threshold is or at what point the sample crosses the cycle threshold (detectable HCV RNA)





Statistical Analyses

- Assessed the time to detectable result with the Xpert HCV Viral Load Fingerstick
 - evaluated by multiplying the cycle threshold (cycle at which the HCV RNA crosses the threshold and is considered detectable) by the cycle time (~80 seconds)
- Analyses were performed to assess the time to HCV RNA detection in relation to the high and low internal controls, given that the positive controls always need to be positive (and reflects the minimum time to detection which is possible)
- Assessed the number and proportion of tests in this population sample that could be detected at an earlier time





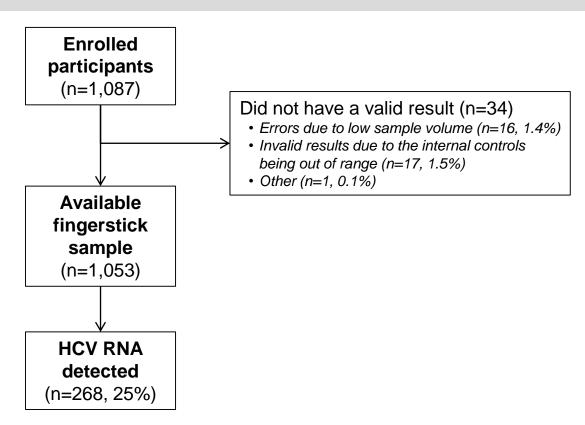
Participant characteristics

| Characteristic | n=1,087 |
|---|--------------|
| Age, median (25%, 75%) | 43 (37-50) |
| Gender | |
| Male | 698 (64%) |
| Female | 383 (35%) |
| History of injecting drug use | 1,087 (100%) |
| Injecting drug use in the last month | |
| No | 380 (35%) |
| Yes | 704 (65%) |
| Unknown | 3 (0.3%) |
| Frequency of drug use in the last month | |
| Less than weekly | 187 (27%) |
| More than weekly, but not daily | 187 (27%) |
| Daily or more | 330 (47%) |
| Unknown | 3 (0.4%) |





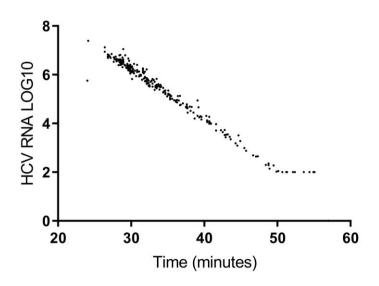
Participant disposition

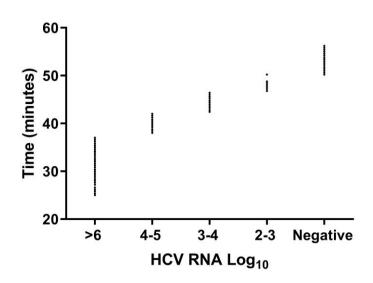






HCV RNA level versus time









Time to HCV RNA detection

| | Time (minutes) n=1,053 |
|----------------------|---------------------------|
| HCV status | |
| Undetectable (n=785) | 57 minutes |
| Detectable (n=268) | 34 minutes |

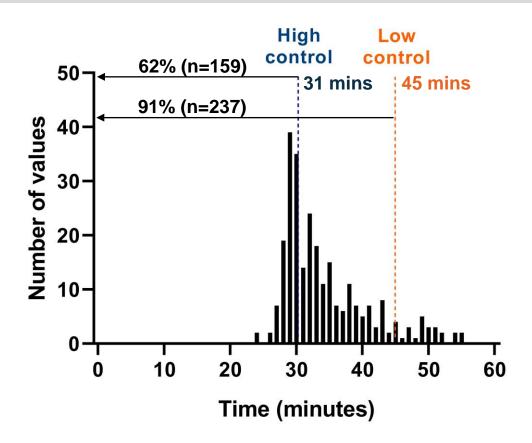
| HCV RNA level | |
|------------------------------------|------------|
| ≥10,000,000 IU/mL (n=3) | 26 minutes |
| 1,000,000-9,999,999 IU/mL (n=113) | 29 minutes |
| 100,000-999,999 IU/mL (n=72) | 33 minutes |
| 10,000-99,999 IU/mL (n=38) | 38 minutes |
| 1,000-9,999 IU/mL (n=19) | 43 minutes |
| Quantifiable – <1,000 IU/mL (n=23) | 50 minutes |
| | |

91% >1,000 IU/mL





Time to HCV RNA detection in HCV RNA+ (n=260)







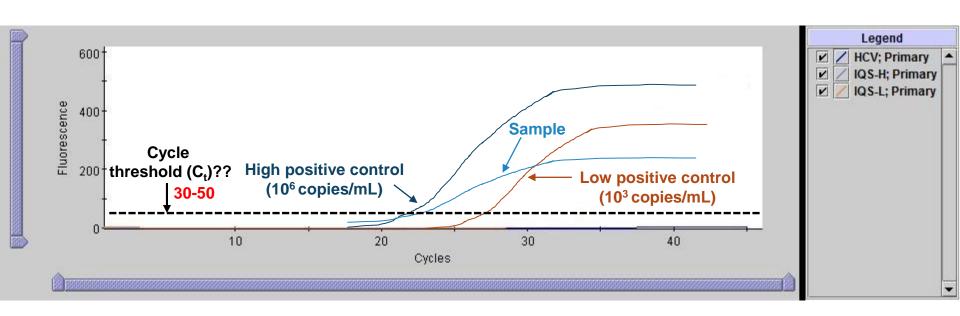
High and low controls

| | High internal | High internal Low internal | |
|-------------------|----------------------|----------------------------|--|
| | control | control | |
| | n=260 | n=260 | |
| Minimum (minutes) | 29 | 43 | |
| Median (minutes) | 31 | 45 | |
| Maximum (minutes) | 34 | 49 | |





Xpert HCV Viral Load Fingerstick







Practical utility

- Wait for the high internal control to amplify first (e.g. you could use 30-50 fluorescence units as the cut-off with an expected cycle threshold (Ct) range)
 - This is a first step quality control check
- With negative samples, there should be no/limited fluorescence for the HCV target
- With positive samples, you could use the same 30-50 fluorescence unit cut-off for the expected cycle threshold (Ct) range
- With suspected HCV RNA detection, could begin discussions about treatment
- Wait until the assay has completed to ensure validity





Conclusions

- The time to HCV detection was lower in people with detectable HCV RNA (34 minutes) compared to people with undetectable HCV RNA (57 minutes)
- Faster time to HCV RNA detection with higher HCV RNA levels
- These findings suggest that a more rapid time to an HCV diagnosis could be achieved by monitoring the time at which HCV RNA is first detected with the Xpert HCV VL FS test, rather than waiting until assay completion
- These findings could lead to reduced wait times for an HCV diagnosis and improve linkage to treatment





Implications

- Assay was originally developed as a quantitative assay and requires both the high and low internal controls to be completed for a valid test result
- CE-IVD registration of a new assay would require substantial work including verification and validation studies
- Need to consider potential modifications that would enable the user to easily determine once an HCV RNA level is above the detectable threshold (e.g. software notification or alarm when detectable threshold is reached)
 - Consideration of the high and low internal controls is required
- Are there other potential solutions (e.g. "middleware" software)?





Acknowledgements

All participants who have contributed their time and data to our study, and:

Kirby Institute

Greg Dore

Heather Valerio

David Silk

Beth Catlett

Indika Jayasinghe

Hannah Reid

Valerie Gleeson

Shane Tillakerante

Pip Marks

Alison Marshall

NUAA

Sara Adey Rodd Hinton Mary Harrod

PSC

Nicky Bath

Louisa Degenhardt Carla Treloar

Phillip Read

Clarke Scott Andrew Milat Adrian Dunlop

Janaki Amin

Charles Henderson

Emma Day

Nikitah Habraken

Kyle Leadbeatter

Jo Holden

Site Pls

Nadine Ezard Vicki Cock

David Reid

Mark Cornwell

Carla Gorton

Michael Edwards

Jeremy Hayllar

Prasun Datta

Thao Lam

Alex Wade

Sally Spruce

















