





HIV response in PNG. Are key populations being reached?

Angela Kelly-Hanku | 8th November 2017



Are key populations being reached?

- •No
- But also yes....
- •it all depends on where and who we are talking about

2



Cannot be reached where we aren't working so there always needs to be a realistic assessment that not all KPs can or will be reached through KP programs

And a matter of definition....

What we call "them" has changed
Who is a key population has changed
Who "we" thought they were has changed
How "they" describe themselves has changed

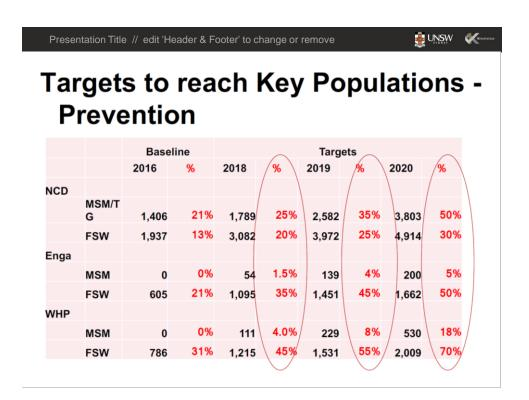


A matter of perspective

Reached in KP programs where there are recorded as such and therefore contribute to "targets"

OR

Reached through other more integrated programs that don't record "KPs" or where they would never be even identified as such



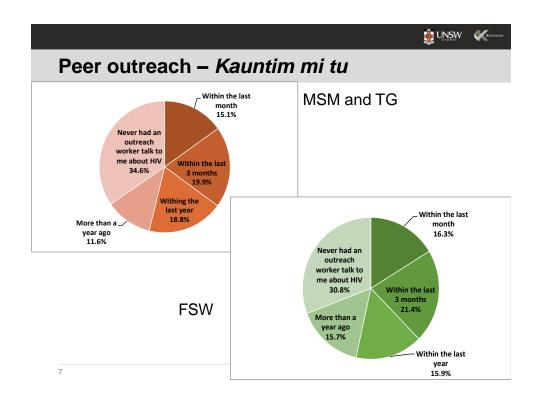
Presentation Title // edit 'Header & Footer' to change or remove



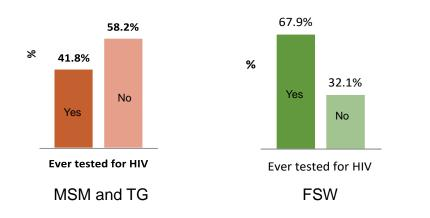


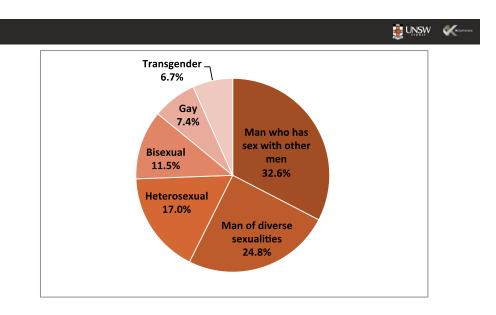
Targets to reach Key Populations -**Test**

		Baseline		Targets					
		2016	%	2018	/%	2019	/%	2020	/%
NCD									
	MSM/ TG	170	3%	894	13%	1,549	21%	2,662	35%
	FSW	393	3%	1,541	10%	2,383	15%	3,440	21%
Enga									
	MSM	0	0%	27	0.7%	83	2%	140	4%
	FSW	135	5%	547	18%	871	27%	1,164	35%
WHP									
	MSM	0	0%	55	2.0%	137	5%	371	13%
	FSW	38	1%	608	23%/	919	33%/	1,407	49%

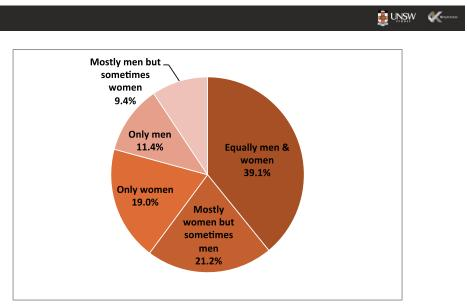






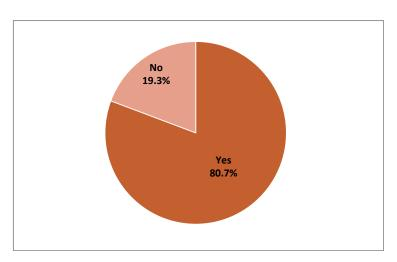


Sexual identity - "MSM and TG" - Kauntim mi tu

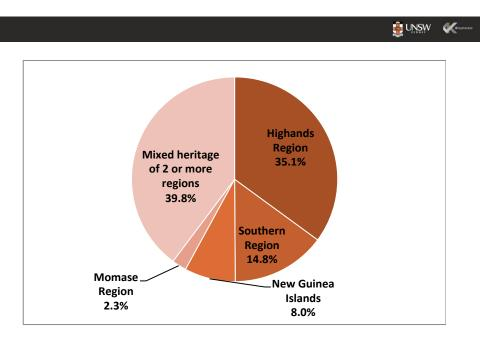


Attraction - Kauntim mi tu






Sex with a female in the last 6 months - Kauntim mi tu



Region of origin





Acknowledgements

Kapul Champions
Friends Frangipani
Igat Hope
PNG National Department of Health
Donors – DFAT, GF, CDC/PEPFAR

Colleagues and pioneers from Kauntim mi tu

